

Cheshire and Merseyside

Main Provider Performance August 2024

The following slides present performance against key strategic, NHS constitution, quality and safety indicators for the main providers the Sefton Place commission from.

Time periods vary for the indicators presented and are indicated in the tables latest data available displayed.

To Note: Following a consultation on the cancer waiting times standards, NHS England had approval from the government to implement changes to the standards from 1 October 2023, this data for Cancer is reflected within the report for these new metrics (62 day combined, 31 day combined and 28 day FDS).

Sefton Place – North Sefton

Key Performance Area	Time Period	Performance	C&M	National	Target	Trend	
A&E 4 hour Waits, All Types MWLTH from July 23 (Mersey & West Lancashire Teaching Hospital) prev SOHT	Jul-24	74.48%	74.39%	75.18%	78% by March 2025	mon	
Cancer 28 Day FDS (MWLTH from July 23)	Jun-24	70.81%	73.8%	76.3%	77% by March 2025	mmm	
Cancer 62 Day - combined new from Oct-23 MWLTH from July 23)	Jun-24	75.39%	72.1%	67.4%	85%	mon	
Cancer 31 Day - combined new from Oct-23 MWLTH from July 23)	Jun-24	88.25%	94.5%	90.9%	96%	M	
RTT -18 Weeks Incomplete (MWLTH from July) snapshot	Jun-24	61.08%	57.42%	58.88%	92%	M	
C.Difficile (Southport & Ormskirk) cumulative YTD	Jun-24	6	-	-	2023-24 Target =39</td <td></td> <td>previou: v object</td>		previou: v object
MRSA (Southport & Ormskirk) cumulative YTD	Jun-24	0	-	-	zero tolerance	//	
Ambulance Category 1 Mean 7 minute response time (NS Place Level)	May-24	00:08:35	00:07:46 (NWAS)	00:08:16	<=7 Minutes	mension	
Ambulance Category 1 90th Percentile 15 minute response time (NS Place Level)	May-24	00:17:12	00:13:14 (NWAS)	00:14:41	<=15 Minutes	mmmm	
Ambulance Category 2 Mean 18 minute response time (NS Place Level)	May-24	00:33:38	00:25:54 (NWAS)	00:32:44	<=30 Minutes	munh	
Ambulance Category 2 90th Percentile 40 ninute response time (NS Place Level)	May-24	01:06:53	00:49:14 (NWAS)	01:08:52	<=40 Minutes	mumhn	
Ambulance Category 3 90th Percentile 120 ninute response time (CCG Level)	May-24	04:46:38	04:19:15 (NWAS)	04:45:38	<=120 Minutes	mulun	
Ambulance Category 4 90th Percentile 180 ninute response time (NS Place Level)	May-24	08:57:20	05:00:08 (NWAS)	05:28:44	<=180 Minutes	MMM	
Mental Health: IAPT 16.8% Access (NS Place _evel)	Jun-24	1.12%	-	-	1.59% per month Qtr 1-3 1.83% per month Qtr 4	Mylaman	
Mental Health∷ IAPT 50% Recovery (NS Place ∟evel)	Jun-24	54.0%	-	-	50%	MMMMM	
/lental Health: IAPT waiting <6 weeks (NS Place)	Jun-24	96%	-	-	75%		
vlental Health: IAPT waiting <18 weeks (NS Place)	Jun-24	100%	-	-	95%	····	

Mersey & West Lancashire Teaching Hospital NHS Trust Friends & Family



Measure	Time Period	MWLTH	C&M	National (Target)	Trend
Inpatient – Response Rate	Apr-24	36.4%	30.5%	22.1%	Manna
Inpatient Recommended	Apr-24	95.0%	95.0%	95.0%	M
Inpatient Not Recommended	Apr-24	3.0%	3.0%	3.0%	
A&E – Response Rate	Apr-24	17.3%	15.9%	11.2%	mont
A&E Recommended	Apr-24	85.0%	79.0%	79.0%	mar www
A&E Not Recommended	Apr-24	8.0%	14.0%	14.0%	1 May

Sefton Place – South Sefton

Key Performance Area	Time Period	Performance	C&M	National	Target	Trend	
A&E 4 hour Waits, All Types (LUHFT)	Jul-24	72.45%	74.4%	75.2%	78% by March 2025	man	
Cancer 28 Day FDS (LUHFT)	Jun-24	76.96%	73.8%	76.3%	77% by March 2025	- Andrew	
Cancer 62 Day - combined new from Oct-23 (LUHFT)	Jun-24	72.48%	72.1%	67.4%	85%	www	
Cancer 31 Day - combined new from Oct-23 (LUHFT)	Jun-24	88.73%	94.5%	90.9%	96%	moun	
RTT -18 Weeks Incomplete (LUHFT) Snapshot	Jun-24	53.94 %	57.42%	58.88%	92%	\sim	
C.Difficile (LUHFT) cumulative YTD	Jun-24	53		-	2023-24 Target =133</td <td>MM</td> <td>< previous target in till objectives released</td>	MM	< previous target in till objectives released
MRSA (LUHFT) cumulative YTD	Jun-24	2	-		zero tolerance	~~~~~~~~~~~~~~~~~~~~~~~~~~~~~~~~~~~~~~	
Ambulance Category 1 Mean 7 minute response time (SS Place Level)	May-24	00:07:44	00:07:46 (NWAS)	00:08:16	<=7 Minutes	mmmmm	
Ambulance Category 1 90th Percentile 15 minute response time (SS Place Level)	May-24	00:12:30	00:13:14 (NWAS)	00:14:41	<=15 Minutes	my month	
Ambulance Category 2 Mean 18 minute response time (SS Place Level)	May-24	00:31:36	00:25:54 (NWAS)	00:32:44	<=30 Minutes	manh	
Ambulance Category 2 90th Percentile 40 minute response time (SS Place Level)	May-24	01:03:34	00:49:14 (NWAS)	01:08:52	<=40 Minutes	mumhin	
Ambulance Category 3 90th Percentile 120 minute response time (SS Place Level)	May-24	05:53:18	04:19:15 (NWAS)	04:45:38	<=120 Minutes	mannam	
Ambulance Category 4 90th Percentile 180 minute response time (SS Place Level)	May-24	15:31:48	05:00:08 (NWAS)	05:28:44	<=180 Minutes	many	
Mental Health: IAPT 16.8% Access (SS Place Level)	Jun-24	1.39%	-	-	1.59% per month Qtr 1-3 1.83% per month Qtr 4	mannen	
Mental Health: IAPT 50% Recovery (SS Place Level)	Jun-24	55.9%	-	-	50%	MARAMM	
Mental Health: IAPT waiting <6 weeks (SS Place)	Jun-24	95%			75%	m	
Mental Health: IAPT waiting <18 weeks (SS Place)	Jun-24	100%			95%	. WW	

Liverpool University Hospital NHS FT Friends and Family

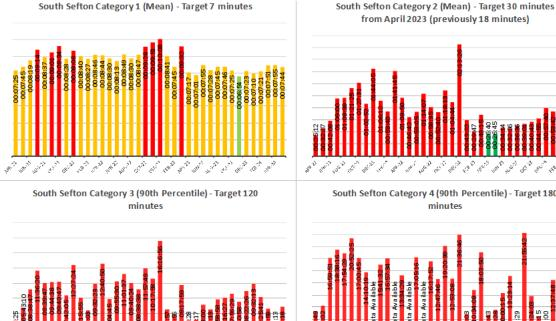
Measure	Time Period	LUHFT	C&M	National (Target)	Trend
Inpatient – Response Rate	Apr-24	23.5%	30.5%	22.1%	. Junny
Inpatient Recommended	Apr-24	94.0%	95.0%	95.0%	$\cdot V_{A} V} V_{A} V A} V A V A V A} V A V A V A V A} V A V A V A V A} V A V A V A} V A V A V A A A A A A A A$
Inpatient Not Recommended	Apr-24	3.0%	3.0%	3.0%	$\cdot \int \nabla $
A&E – Response Rate	Apr-24	17.1%	15.9%	11.2%	hann
A&E Recommended	Apr-24	70.0%	79.0%	79.0%	m
A&E Not Recommended	Apr-24	21.0%	14.0%	14.0%	mm

NWAS – Paramedic Emergency Services (PES) Summary

Data Source: Provider Level (NWAS)

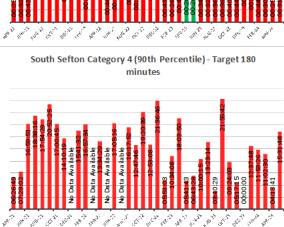
Dashboard	Kev	sk ≜Low ata 9 Publisheo	▲ Moderate □ Local	▲ High Ø Not available
May-24	Cat 1 (Mean)	Cat 2 (Mean)	Cat 3 (90th Percentile)	Cat 4 (90th Percentile)
Target	00:07:00	00:30:00	02:00:00	03:00:00
South Sefton	00:07:44	00:31:36	05:53:18	15:31:48
North Sefton	00:08:41	00:33:38	04:46:38	08:57:20
NWAS	00:07:46	00:25:54	04:19:15	05:00:08
Risk	-			
Data	Published	Published	Published	Published

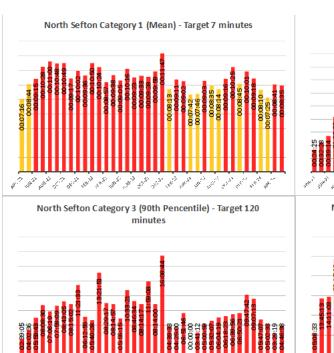
Performance Charts



and uni subid still sell sell

from April 2023 (previously 18 minutes)





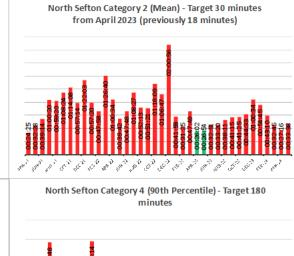
8 8°

36 A

.67

we with the second

SC 81 JR: 22



Nº STATE BOAT